

Belfast South Constituency

Invest NI Activity (2012-13 to 2016-17)

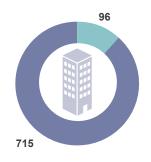
June 2017

Source: Invest NI

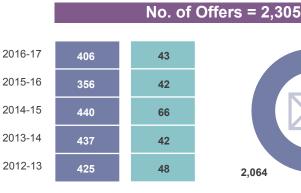
Locally-Owned Businesses

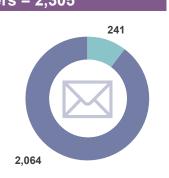
Externally-Owned Businesses

No. of Businesses = 811



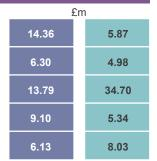
192	23
207	32
270	42
276	29
240	31





Total Support = £108.61m

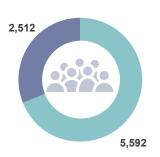


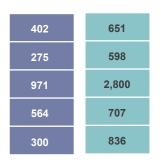


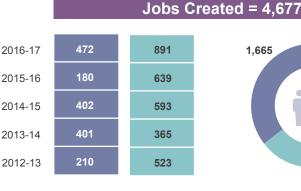
Total Investment = £639.70m £m 58.26 43.69 2016-17 26.08 42.29 2015-16 71.36 228.05 2014-15 2013-14 36.53 40.74 2012-13 20.72 71.98

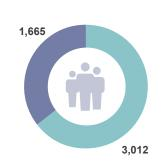


Jobs Promoted = 8,104

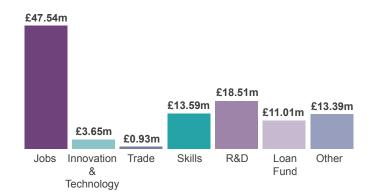








Type of Support

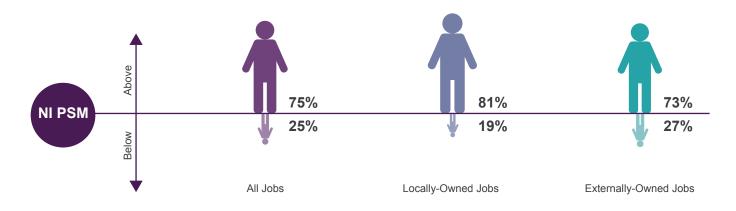


Notes

- •Business totals may not add as a business can be supported in more than one year and can move from local to externally-owned during the 5 year period.
- •Does not include £105.27m of support to External Delivery Organisations or universities, which contributes towards £360.77m of investment, as this benefits businesses across all of Northern Ireland.
- •'Jobs Promoted' are those which are expected as a result of the implementation of a business plan. As this happens, they become 'Jobs Created'.

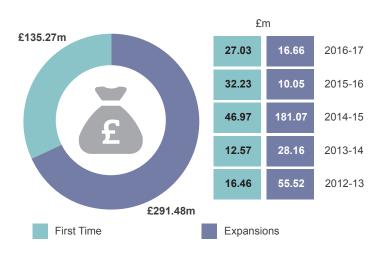
Jobs above NI Private Sector Median (PSM)

For specific projects Invest NI measures the quality of the jobs by the proportion of those jobs that attract salaries above the Northern Ireland PSM wage - the average annual wage for the private sector, which is £20,800 for 2016.



Top 5 Investors Deloitte Great Britain PricewaterhouseCoopers Great Britain Kainos Northern Ireland Allstate USA Ernst & Young **Great Britain** 0 20 40 £m Assistance Offered Investment Secured

Externally-Owned First Time Investment vs Existing Expansions



Externally-Owned Investment by Country



Australia £2.41m

Total externally-owned investment secured was £426.75m. This is defined as investment in the area by businesses where at least 50% of ownership is based outside Northern Ireland. The figures include the support that Invest NI offers these businesses.