

Antrim & Newtownabbey Council

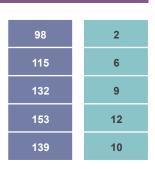
Invest NI Activity (2012-13 to 2016-17)

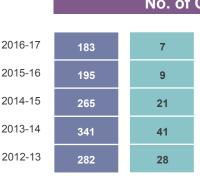
June 2017 Source: Invest NI

Locally-Owned Businesses

Externally-Owned Businesses

No. of Businesses = 375 360

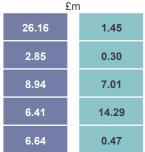


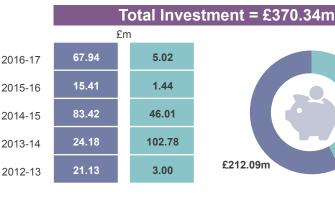




Total Support = £74.52m

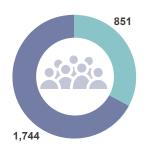


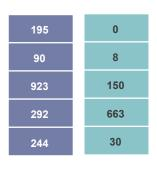


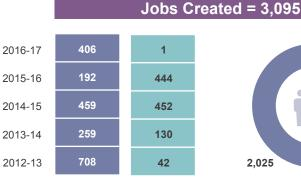


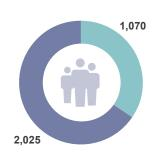


Jobs Promoted = 2,595

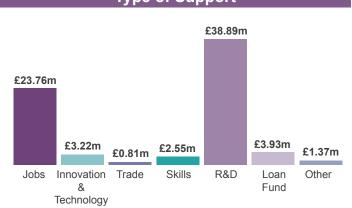








Type of Support

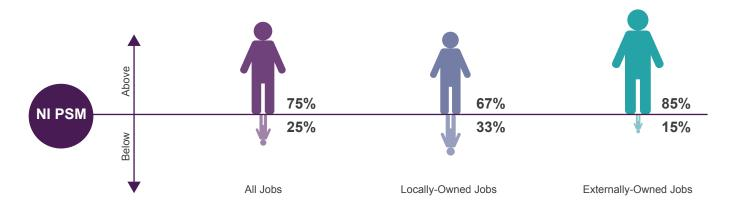


Notes

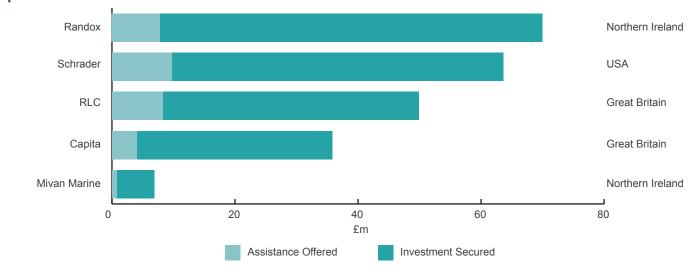
- •Business totals may not add as a business can be supported in more than one year and can move from local to externally-owned during the 5 year period.
- Does not include £26.08m of support to External Delivery Organisations or universities, which contributes towards £40.30m of investment, as this benefits businesses across all of Northern Ireland.
- •'Jobs Promoted' are those which are expected as a result of the implementation of a business plan. As this happens, they become 'Jobs Created'.

Jobs above NI Private Sector Median (PSM)

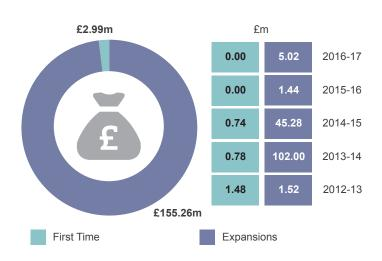
For specific projects Invest NI measures the quality of the jobs by the proportion of those jobs that attract salaries above the Northern Ireland PSM wage - the average annual wage for the private sector, which is £20,800 for 2016.



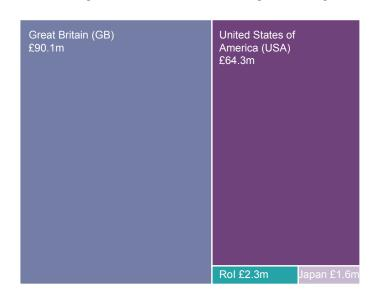
Top 5 Investors



Externally-Owned First Time Investment vs Existing Expansions



Externally-Owned Investment by Country



Total externally-owned investment secured was £158.25m. This is defined as investment in the area by businesses where at least 50% of ownership is based outside Northern Ireland. The figures include the support that Invest NI offers these businesses.

investni.com