Invest Northern Ireland

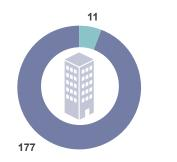
East Antrim Constituency

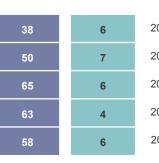
Invest NI Activity (2012-13 to 2016-17)

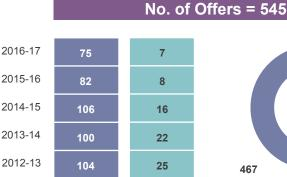
June 2017 Source: Invest NI

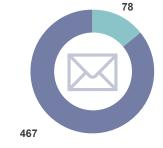
> Locally-Owned Businesses Externally-Owned Businesses

No. of Businesses = 188






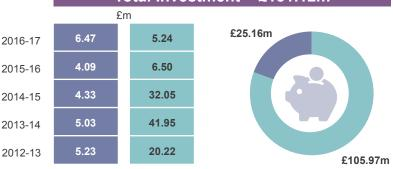




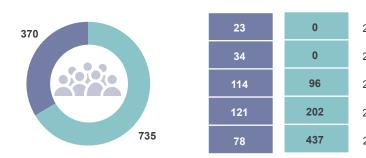
Total Support = £18.79m



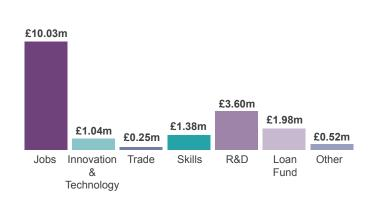
Total Investment = £131.12m



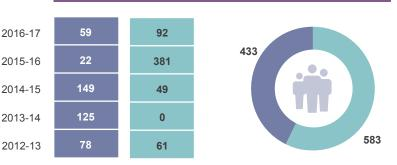
Jobs Promoted = 1,105



Type of Support



Jobs Created = 1,016



Notes

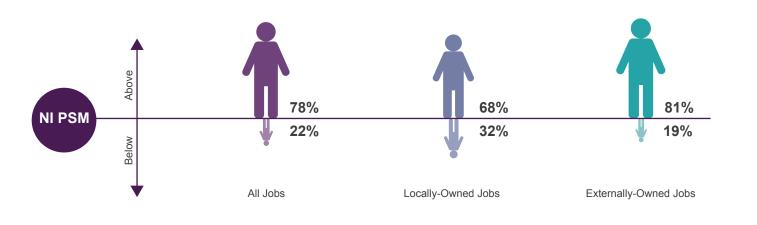
•Business totals may not add as a business can be supported in more than one year and can move from local to externally-owned during the 5 year period.

•Does not include £26.09m of support to External Delivery Organisations or universities, which contributes towards £39.50m of investment, as this benefits businesses across all of Northern Ireland.

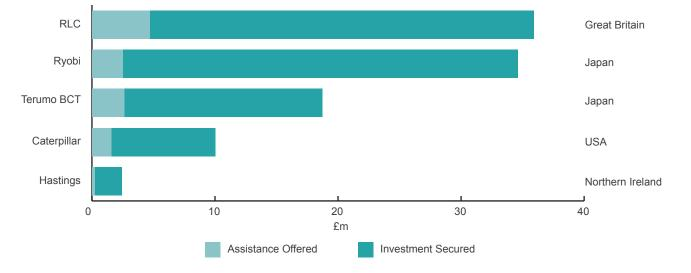
•'Jobs Promoted' are those which are expected as a result of the implementation of a business plan. As this happens, they become 'Jobs Created'.

Jobs above NI Private Sector Median (PSM)

For specific projects Invest NI measures the quality of the jobs by the proportion of those jobs that attract salaries above the Northern Ireland PSM wage - the average annual wage for the private sector, which is **£20,800** for 2016.



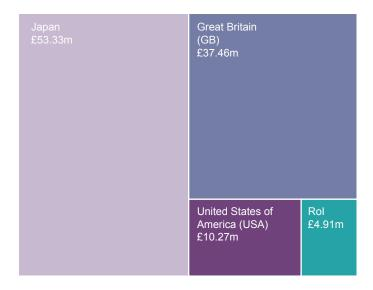
Top 5 Investors



Externally-Owned First Time Investment vs Existing Expansions



Externally-Owned Investment by Country



Total externally-owned investment secured was **£105.97m**. This is defined as investment in the area by businesses where at least 50% of ownership is based outside Northern Ireland. The figures include the support that Invest NI offers these businesses.

investni.com

corporate information