

# **Ards & North Down Council Area Profile**

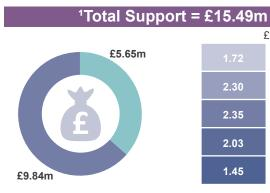
June 2016

Sources: NISRA, Invest NI and Global Entrepreneurship Monitor

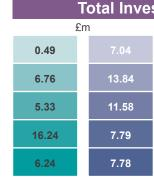
## **Invest NI Support** (2011-12 to 2015-16)

Locally Owned Businesses

Externally Owned Businesses

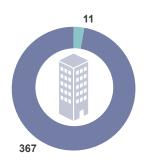







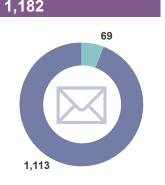


#### <sup>2</sup>No. of Businesses = 377

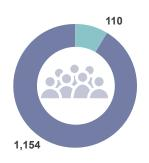





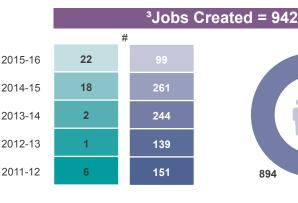


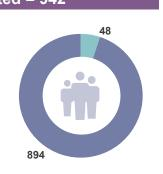


### <sup>3</sup>Jobs Promoted = 1,264









#### **Type of Support**



- Jobs, £8.59m
- Innovation & Technology, £1.63m
- Developing Trade, £0.57m
- Skills, £0.66m
- R&D, £2.72m
- Other, £1.32m

#### **Notes**

- 1.Does not include £0.62m of support to External Delivery Organisations or universities, which contributes towards £1.16m of investment, as this benefits businesses across all of NI.
- 2. Totals may not add as a business can be supported in more than one year and can move from local to externally-owned during the 5 year period.
- 3. Jobs Promoted are jobs that businesses plan to create in coming years. Jobs Created are already in place. It is not possible to directly compare the two.

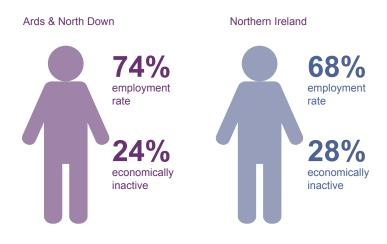
### Statistical Context

**Population** (2014)

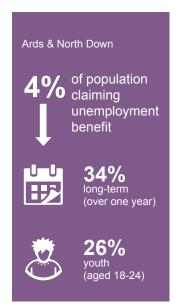
**Total Population** 157,931 9% of total NI population

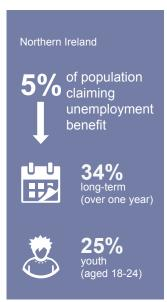
# Population by Age 0-15 years 19% 20% 16-39 years 40-64 years 65+ years 27% 34%

### **Labour Market** (2014)



Labour market is composed of Economically Inactive and Economically Active (latter includes those in employment AND those seeking work)





### **Jobs** (2013)

37,044 employee jobs\*



\*These figures do not include the self-employed or agricultural labour

#### **Public/Private Sector Employment**



27% Ards &


North Down

31% Ireland



73% Ards & North Down 69% Northern Ireland





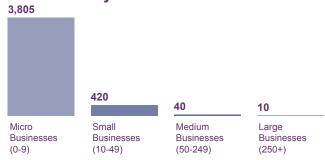
## **Business Base** (2014)

#### **Number of Registered Businesses**



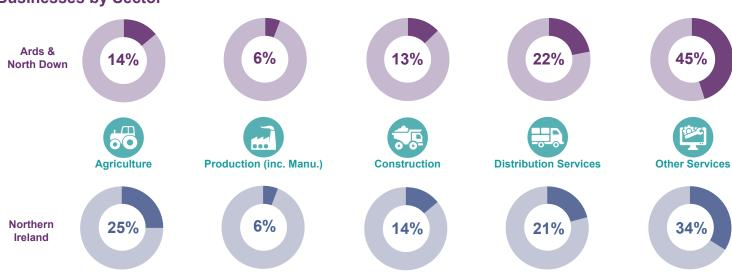
(This accounts for 6% of all the businesses in Northern Ireland)

#### **Businesses by Size**

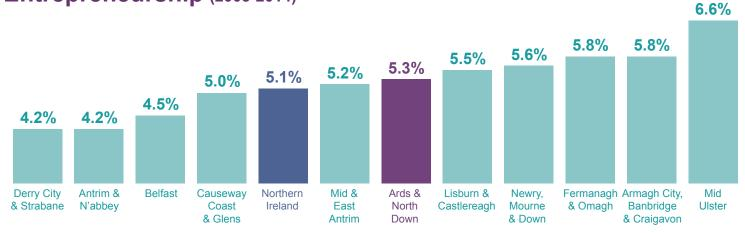


Sub-totals based on rounded data

#### **Businesses by Sector**



## Entrepreneurship (2003-2014)



Based on the percentage of the population who have started or are in the process of starting a business

### **Tourism**

**Tourism Jobs (2013)** 





**Visitor Attractions (2014)** 



Pickie Fun Park and the Ulster Folk and Transport Museum were the most popular visitor attractions in 2014

Find out more about Tourism NI